60 X 36 SHOWER BASE WITH STANDARD LH OR RH OFFSET DRAIN IMI LITECAST™

Exterior Dimensions: 60W x 36D

Note: Base dimensions may vary +/- 1/8"

* Also available in IMI ProCast™



Material to be stacked on pallets.

COLOR & TRIM OPTIONS

Standard Color	Code
White	SW

Optional Color	Code
Cream	SC
Ivory	SI
Warm White	WW

Additional custom colors available.



FEATURES

- Available in left-hand or right-hand version
- Fiberglass flange
- 3" wide thresholds on front
- Solid one-piece construction
- Pre-leveled, rests on subfloor
- Mold and mildew resistant
- Bacteria resistant
- "Grout-free" and non-porous
- Stain resistant and easy to clean
- Waterproof and leakproof

STANDARDS AND RATINGS

- ANSI Z124.1.2
 - 2005 Tested by NAHB
- ASTM 1028-96
 Coecient of friction test
 (minimum rating of .67)
- Typical CSI Code: 22 42 23 (Div 22)
- ANSI
- ASTM (Fire Rating)
- MAS Certified Green

Code compliant when fully equipped and installed according to guidelines.





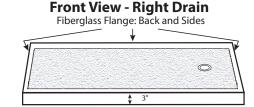
SB60x36-100D-xH-LC

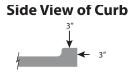
60 X 36 SHOWER BASE WITH STANDARD LH OR RH OFFSET DRAIN
IMI LITECAST™

Top View - Left Drain 59 7/8" Anti Slip Texture 17 1/2" 2" 2"

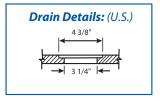
Top View - Right Drain 59 7/8" Anti Slip Texture 10" 17 1/2" 35 7/8" 2"

Front View - Left Drain Fiberglass Flange: Back and Sides









FEATURES Dimensional Tolerance ± 1/8". Dimensions needed for site preparation should be measured from the unit. American Bath Group assumes no responsibility for preparatory work.

Type and Model #	Material	Shower Base	Pieces
Shower Base #SB60x36-100D-xH-LC	Cast Marble	Anti-Slip/Textured Finish	1

DIMENSIONS

Specifications	inches
Shower Base Depth:	35 %
Shower Base Width:	59 %
Curb Height:	3

Suggested Drains:



Solvent Weld type fitting similar to Oatey Part No. 42097



Compression type
"No-Caulk" fitting similar
to Oatey Part No. 42099

Rev. 03.10.21